



# Tax Primer

For parents completing the SSS
Parents' Financial Statement | PFS

# Introduction

Use this primer to get an understanding of which few tax forms will be most helpful to you as you complete your Parents' Financial Statement (PFS).

This primer does not provide an overview of every possible tax form you might receive or need to file with IRS. Instead, it focuses only on the main forms families will need to have on hand to complete the PFS accurately and correctly.

#### Tax forms covered in this tax primer:

- Form W-2
- Form 1040
- Form 1040 Schedule 1
- Schedule C
- Form 1099-NEC

#### For each of these tax forms, the primer answers three questions:

- 1. What is the form used for?
- 2. What does the form look like?
- 3. Which lines on the form matter the most for completing the PFS?

#### - Important -

Be sure to send all your tax forms as required by each school you are applying to for financial aid.

Do not limit what you submit to schools to the documents covered in this primer.

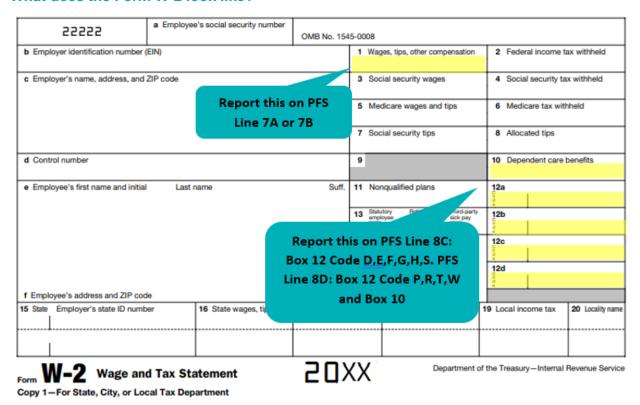
If a school requires your tax forms and schedules, be sure to send or upload the full set of tax that you submit to the IRS when filing your tax return. Doing so ensures that you complete each school's document requirements correctly, avoiding possible delays in the process.

### Form W-2

#### What is Form W-2 used for?

The W-2 is an annual statement of your earnings provided by your employwer for the calendar year. It also shows how much of your pay was withheld for taxes, Social Security, and Medicare. It also indicates how much of your income you put into certain types of pre-tax retirement plans.

#### What does the Form W-2 look like?



#### Which lines on Form W-2 matter most for completing the PFS?

If you are a W-2 earner or pay yourself a salary from your business, this salary will appear in Box 1. Report the salary in Box 1 of your W-2 on line 7A of the PFS for the parent listed as "Parent A." Use 7B for the parent listed as "Parent B." Be sure to report the totals from all W-2s if either parent receives more than one for the year.

Look at Box 12. If amounts appear in this section with a code D-H and S be sure to report that amount as "Payments to tax-deferred retirement plans" in PFS line 8C of the Nontaxable Income Worksheet. If you have multiple W-2s, report the total amount. An amount listed in Box 12 with code P, R, T, W and Box 10 should be added together and listed under PFS line 8D.

You do not have to report any other information from the W-2 on the PFS; however, it is possible that one or more schools you're applying to might ask you to supply other information from the W-2. You'll likely be required to submit or upload a copy of each W-2 you receive as part of your financial aid application.

### Form 1040

#### What is Form 1040 used for?

The 1040 is used to report your sources of income, as well as any adjustments, deductions, and credits against your income that determine how much and what types of federal taxes you should have paid for the tax year. If you paid too much in taxes, it will show a refund from the federal government you are entitled to receive. If you paid too little in taxes, it will show how much you owe and must pay to the IRS.


#### What does the Form 1040 look like?

The 1040 is the base form plus additional schedules based on your types of income. Let's look at the 1040 base form:

#### ▶ 1040 Page 1

<b>£104</b> 0	Depa U.	artment of the Treasury—Internal Revenue Ser S. Individual Income Ta	vice IX Re	(99) eturn	20	XX OMB No. 1545	-007	4 IRS Use Only—Do	not writ	e or staple in this space.			
Filing Status Check only one box.	heck only ne box.  If you checked the MFS box, enter the name of spouse. If you checked the HOH or QW box, enter the child's name if the qualifying person is a child but not your dependent.												
	Your social security number												
If joint return, s	Report this on PFS If joint return, appears is first name and middle initial  Last name  Line 6B  Spouse's social security number  Line 6B  Age to a Broaddress (number and street)  Line 6B  Report this on PFS If you have a P.O. how social security number  Line 6B												
										Presidential Election Campaign Check here if you, or your spouse if filing jointly, want \$3 to go to this fund.			
City, town or p	City, town or post office, state, and ZIP code. If you have a foreign address, also complete spaces below (see instructions).  Checking a box below will not change your tax or refund.  You Spouse												
Foreign countr	y name			Foreign	province/sta	te/county	For			an four dependents, ctions and ✓ here ►			
Standard Deduction		eone can claim: You as a depend Spouse itemizes on a separate return of		_	spouse as a status alien	dependent		·					
Age/Blindness	You:	Were born before January 2, 195	5 🔲	Are blind	Spouse	: Was born before	Jan	uary 2, 1955	ls blind	1			
Dependents (1) First name	see ins	tructions): Last name	(2	2) Social se	curity number	ort this in PFS tion 2 and 3		(4) ✓ if quali Child tax credit		see instructions): Credit for other dependents			
							)						
					i I	-			_				
	1	Wages, salaries, tips, etc. Attach Forr	n(s) W-2	2					1	PFS Line 7A, 7B			
	2a	Tax-exempt interest	2a		S Line 80	b Taxable interest. A	Attach	Sch. B if required	2b	PFS Line 7C			
Standard	3a	Qualified dividends	3a	Doı	not report	b Ordinary dividends.	Atta	ch Sch. B if required	3b	PFS Line 7D			
Deduction for—	4a	IRA distributions	4a			<b>b</b> Taxable amount			4b	PFS Line 7J			
<ul> <li>Single or Married filing separately.</li> </ul>	C	Pensions and annuities	4c			d Taxable amount			4d	PFS Line 7K			
\$12,200	5a	Social security benefits	5a			<b>b</b> Taxable amount			5b	PFS Line 7L			
<ul> <li>Married filing jointly or Qualifying</li> </ul>	6	Capital gain or (loss). Attach Schedule	D if red	quired. If n	ot required,	check here		🕨 🔲	6	PFS Line 70			
widow(er), \$24,400	7a	Other income from Schedule 1, line 9							7a	Schedule 1			
Head of	b	Add lines 1, 2b, 3b, 4b, 4d, 5b, 6, and	7a. Thi	is is your t	otal income				7b				
household, \$18,350	8a	Adjustments to income from Schedule	e 1, line	22 .					8a				
If you checked any box under	b	Subtract line 8a from line 7b. This is y	our <b>adj</b> i	usted gro	ss income		1	🕨	8b				
Standard	9	Standard deduction or itemized ded	duction	s (from Sc	hedule A) .	9							
Deduction, see instructions.	10	Qualified business income deduction.	Attach	Form 899	5 or Form 89	95-A <u>10</u>	)						

#### ▶ 1040 Page 2



#### Which lines on Form 1040 matter most for completing the PFS?

Nearly every line of the 1040's Income section has a corresponding line on the PFS where the income information should be reported. Most are straightforward one-to-one matches; however, a few lines warrant a little more guidance:

#### ▶ 1040 Page 1: Household Information

Be sure your tax filing status on PFS Line 6B matches what is checked at the top of your 1040 form. An incorrect choice on the PFS can cause a miscalculation of the credit you receive for federal income taxes you pay.

When listing your dependents on the PFS, make sure it is consistent with those listed on your 1040 Dependents section. If you support children or others in your household that you cannot claim as a dependent, be sure to list them and explain their relationship to you in the PFS "Other Considerations" section.

#### ▶ 1040 Page 1 Line 1: Salary/Wages

Salary and wages reported here are a total of salaries earned by the parents in the household. The PFS asks you to report each parent's salary separately, so you won't see a single line item on the PFS for the total salaries. Be sure, though, that the total of the salaries you enter in line 7A and 7B for each parent is the same as the total shown on Line 1 of your 1040 Page 1. Business owners must be careful not to report profit taken from the business as salary or wages. If you own a business and paid yourself or your spouse a salary from the business, and reported it with a W-2, only enter the amount of salary from the W-2 in Lines 7A or 7B.

# ▶ 1040 Page 1 Lines 4B, 4D, and 5B: Distributions from IRA, Pensions, and Social Security

1040 Lines 4A, 4C, and 5A each show the total income you received from IRA, Pensions, and Social Security. Lines 4B, 4D, and 5B show the portion of that total that was taxable. Report taxable amount of IRA on PFS line 7J, taxable amount of Pension on PFS line 7K. Report Line 5B taxable amount of Social Security on PFS Line 7L.

To report the nontaxable portion correctly, take the difference and report it in the appropriate PFS line item in the Nontaxable Income section (PFS Section 8).

- Report your nontaxable IRA and Pension income in PFS Line 8Q.
- Report your nontaxable Social Security benefits in PFS Line 8B.

#### ▶ 1040 Page 2 Line 16

This shows what you owe for the different types of federal taxes on your income. PFS Line 6H asks you to report your federal taxes paid. Be sure to report the amount shown on 1040 Line 16. If you also have Self-Employment taxes reported on 1040 Schedule 2 Line 4, do not include those in PFS Line 6H, since you will report those separately for each business. If you paid self-employment taxes, for PFS Line 6H, report the total tax on Line 16 of Page 2 minus any Schedule 2 Line 4 Self-Employment tax.

#### ▶ 1040 Page 2 Line 18a

Earned income credits shown are considered non-taxable income and should be reported on PFS Line 8N.

# Form 1040 Schedule 1

#### What is the 1040 Schedule 1 used for?

The Schedule 1 is used to report additional income received such as alimony, unemployment compensation, proprietorship business, corporation/partnerships, and rental income. Schedule 1 also lists deductions from self-employment tax.

#### What does the Schedule 1 look Like?

SCHEDULE 1		Additional Income and Adjustments to Income	(	OMB No. 1545-0074	
(Form	1040 or 1040-SR)	_		20XX	
	ent of the Treasury	► Attach to Form 1040 or 1040-SR.		Attachment	
	Revenue Service	► Go to www.irs.gov/Form1040 for instructions and the latest information.		Sequence No. 01	
Name(s)	shown on Form 10	40 or 1040-SR	Your soc	ial security number	
		019, did you receive, sell, send, exchange, or otherwise acquire any financial interes			
virtual	currency?			Yes No	
	Addition			1	
1		ds, credits, or offsets of state and local income taxes			
2a		<u>'ed</u>		PFS Line 7M	
ь		al divorce or separation agreement (see instructions) ▶			
3		me or (loss). Attach Schedule C		PFS Line 15-18	
4		(losses). Attach Form 4797		PFS Line 7P	
5		ate, royalties, partnerships, S corporations, trusts, etc. Attach Schedule E		PFS Line 7Q	
6		o <mark>r (loss). Attach Schedule F</mark>		PFFS Line 15-18	
7	Unemploymen	nt compensation	7	PFS Line 7R	
8	Other income.	List type and amount ▶			
			8	PFS Line 7S	
9	Combine lines	1 through 8. Enter here and on Form 1040 or 1040-SR, line 7a	9		
Part	Adjustn	nents to Income	•	•	
10	Educator expe	enses	10		
11	Certain busine	ess expenses of reservists, performing artists, and fee-basis government officials. Attack	h		
	Form 2106 .		11		
12	Health savings	s account deduction. Attach Form 8889	12		
13	Moving expen	ses for members of the Armed Forces. Attach Form 3903	13		
14	Deductible par	rt of self-employment tax. Attach Schedule SE	14	PFS Line 7H	
15	Self-employed	SEP, SIMPLE, and qualified plans	15	PFS Line 7G	
16	Self-employed	I health insurance deduction	16		
17		ly withdrawal of savings			
18a					
b	Recipient's SS	SN			
C		al divorce or separation agreement (see instructions)			
19	IRA deduction	)	19	PFS Line 7F	
20		nterest deduction	20		
21	Tuition and fee	es. Attach Form 8917	21		
22		through 21. These are your adjustments to income. Enter here and on Form 1040 o			
_		8a	-	PFS Line 7E	
For Pa				1040 or 1040-SR) 2019	

#### Which lines on the Form 1040 Schedule 1 matter most for completing the PFS?

#### ▶ 1040 Line 3: Business income or (loss)

This refers specifically to income or loss you had from a Sole Proprietorship, for which you also completed a Schedule C. On Line 15-18 of the PFS, the total of the net profit or loss from each Schedule C business you own should equal the amount shown on your 1040 Line 3. Be sure to send or upload each Schedule C you file, if you have income or a loss listed on your 1040 Line 3.

#### ▶ 1040 Line 5: Rental Real Estate, royalties, partnerships, S corporations, trusts, etc.

This line can be complicated, depending on what type of income is included here since many different types of income can be reported on your 1040 Line 5. If any income reported on Line 5 is from rental property, trusts, or royalties, report it on Line 7Q of your PFS.

If any income reported on Line 5 is from S corporations or Partnerships that you share ownership in, report it on Line 15-18 of your PFS in the section that asks you to detail the income and expenses of the business.

Be sure to send or upload each Schedule E that you file if you have income or loss listed on your 1040 Line 5.

#### ▶ 1040 Schedule 1: Adjustments to Income

Report the total shown on 1040 Line 22 on PFS line 7E. If you have adjustments in 1040 Lines 14, 15, or 19, report them in the proper lines on the PFS. If you have other adjustments in addition to these, be sure to type a note in PFS Item 7I to specify what the adjustments were for (e.g., "alimony paid" or "Educator expenses").

#### - Important -

If you filed a 1040 Schedule 1 and have reported income from rental real estate, partnerships, S corporations-Line 5 or Farm income-Line 6. Please use our Tax Primer for Self Employed Parents for further instructions on how complete section 15-18 of the PFS.

#### **Other Schedules**

SCHEDULE A (Form 1040 or 1040-SR) (Rev. January 2020) Department of the Treasury Internal Revenue Service (99) Name(s) shown on Form 10		► Go to www.irs.gov/ScheduleA for instructions and the latest ► Attach to Form 1040 or 1040-SR.  Caution: If you are claiming a net qualified disaster loss on Form 4684, see the	_	OMB No. 1545-0074  20 XX Attachment Sequence No. 07  Your social security number			
Medical and Dental Expenses	2	Caution: Do not include expenses reimbursed or paid by others.  Medical and dental expenses (see instructions)	3	PFS Line	140	4	
Total Itemized Deductions	tal Add the amounts in the far right column for lines 4 through 16. Also, enter this amount on Form 1040 or 1040-SR, line 9					17	PFS Line 6G

(Form Departm Internal	EDULE 2 1040 or 1040-SR) nent of the Treasury Revenue Service	► Attach to Form 1040 or 1040-SR. ► Go to www.irs.gov/Form1040 for instructions and the latest information.		OMB No. 1545-0074  20XX  Attachment Sequence No. 02
Name(s)	shown on Form 10	40 or 1040-SR	Your soc	ial security number
Part	Tax			
1	Alternative mir	nimum tax. Attach Form 6251	1	
2	Excess advance	ce premium tax credit repayment. Attach Form 8962	2	
3	Add lines 1 an	3		
Part	Other T	axes		
4	Self-employme	ent tax. Attach Schedule SE	4	PFS Line 17J
5	Unreported so	5		
6	Additional tax	1		
	5329 if require	d	6	
7a	Household em	ployment taxes. Attach Schedule H	7a	
b	Repayment of	first-time homebuyer credit from Form 5405. Attach Form 5405 if required $\ \ \ \ \ \ \ \ \ \ \ \ \ \ \ \ \ \ \$	7b	
8	Taxes from:	a 🗌 Form 8959 b 🔲 Form 8960		
	c Instruction	ons; enter code(s)	8	
9	Section 965 ne	et tax liability installment from Form 965-A 9		
10		rough 8. These are your total other taxes. Enter here and on Form 1040 or 1040-SR	,	
	line 15		10	
For Pa	perwork Reduct	ion Act Notice, see your tax return instructions. Cat No. 7147811 Schedule	2 (Form	1040 or 1040-SR) 201

#### Which Lines Matter for the PFS?

#### Schedule A

If you filed a Schedule A, you itemized deductions and should say "Yes" to PFS Line 6F and report the amount on PFS Line 6G. If you did not itemize your deductions, say "No" to PFS 6F. No other questions on the PFS ask about any amounts in this section of the 1040.

If your itemized deductions include medical and/or dental expenses, look at your Schedule A Line 1. You can report the total medical and dental expenses shown there in PFS Line 14D. You can still report your medical and dental expenses on PFS Line 14D even if you did not itemize them on a Schedule A.

#### ▶ 1040 Schedule 2 Line 4

Report the total amount of self-employment taxes you paid for your business(es). These should also be reported on Line 17J on the PFS. Note that the PFS will ask you how much self-employment tax you paid for each business separately. The total of all of those self-employment tax amounts should be equal to the amount reported on the Schedule 2 Line 4.

### Schedule C

#### What is the Schedule C used for?

The Schedule C is used for reporting specific details about each business you own for which you are the sole proprietor. It shows the name, location, and type of business. It details the total gross income you received for the business. It itemizes the allowable expenses of the business that can be written off against the business's income to ultimately show your net profit or loss for the business. The net profit or loss is then entered on your Form 1040 Schedule 1 Line 3. When you submit your 1040 to the IRS, you are required to attach/include a Schedule C for each sole proprietorship you own.

#### What does the Schedule C look like?

(Forn				ropriet er instr			OMB No. 1545-0074  20 XX  Attachment Sequence No. 09
	f proprietor	л ю г	onn 1040, 1040NN, or 104	r, paru	nerships generally must life Form		security number (SSN)
A	Principal business or profession	on, inc	luding product or service (se	e instr	uctions)	B Enter	r code from instructions
С	Business name. If no separate	busin	ess name, leave blank.			D Empl	loyer ID number (EIN) (see instr.)
E	Business address (including s	uite or	room no.) ►				
	City, town or post office, state	, and					
F	Accounting method: (1)				Other (specify) ►		
G	Did you "materially participate	" in th	e operation of this business	during	2018? If "No," see instructions for lir	nit on k	osses . Yes No
н	If you started or acquired this	busin	ess during 2018, check here				▶ 🗆
1					n(s) 1099? (see instructions)		
,		requi	red Forms 1099?				Yes No
Part	Income						
1					this income was reported to you on		
		emplo	yee" box on that form was c	hecked	1▶□	1	
2						2	
3	Subtract line 2 from line 1 .					3	
4						4	
5						5	
6 7					refund (see instructions)	7	
	Expenses. Enter expe	na 6	for husiness use of you	r hom		-	
8	Advertising	8	loi business use oi you	18	Office expense (see instructions)	18	
9	Car and truck expenses (see	-		19	Pension and profit-sharing plans .	19	
9	instructions)	9		20	Rent or lease (see instructions):	10	
10	Commissions and fees .	10		a	Vehicles, machinery, and equipment	20a	
11	Contract labor (see instructions)	11		ь	Other business property	20b	
12	Depletion	12		21	Repairs and maintenance	21	
13	Depreciation and section 179			22	Supplies (not included in Part III) .	22	
	expense deduction (not included in Part III) (see			23	Taxes and licenses	23	
	instructions)	13		24	Travel and meals:		
14	Employee benefit programs			а	Travel	24a	
	(other than on line 19)	14		ь	Deductible meals (see		
15	Insurance (other than health)	15			instructions)	24b	
16	Interest (see instructions):			25	Utilities	25	
a	Mortgage (paid to banks, etc.)	16a		26	Wages (less employment com-		
ь	Other	16b		27a	Other expenses (fro		
17	Legal and professional services	17		b	Reserved *		
28	Total expenses before expen				3 three		
29	Tentative profit or (loss). Subtr	act lin	e 28 from line 7				

ing the simplified method (see instructions)

#### Which lines on the Schedule C matter most for completing the PFS?

If you have a Schedule C, then you have a Sole Proprietorship. On PFS Line 6I, answer "Yes" and the number of sole proprietorships you own. You will be required to complete a Section 15 for Business/Farm information for each sole proprietorship.

On PFS Line 15C, select "Sole Proprietorship" and answer the questions about each business based on the income and expense information provided on the Schedule C. See below for guidance:

#### ► Schedule C: Business Information and Income

SCHEDULE C (Form 1040)		Profit or Loss From Business	OMB No. 1545-0074			
Department of the Treasury		(Sole Proprietorship)  ► Go to www.irs.gov/ScheduleC for instructions and the latest information.  ► Attach to Form 1040, 1040-SR, 1040-NR, or 1041; partnerships generally must file Fo	Attachment			
	, ,		oodaciioo ito: ••			
Name o	of proprietor		ocial se	curity number (SSN)		
PFS 1	5E					
Α	Principal busines	s or profession, including product or service (see instructions)	3 Enter o	ode from instructions		
PFS 1	5L			<b>&gt;</b>		
С	Business name.	If no separate business name, leave blank.	) Employ	ver ID number (EIN) (see instr.)		
PFS 1	5A					
E	Business address	s (including suite or room no.) ► PFFS 15H				
	City, town or po	st office, state, and ZIP code				
F	Accounting met	nod: (1) ☐ Cash (2) ☐ Accrual (3) ☐ Other (specify) ►				
G	Did you "materia	ally participate" in the operation of this business during 2020? If "No," see instructions for lim	it on los	ses . Yes No		
Н	If you started or	acquired this business during 2020, check here		• 🔳		
ı	Did you make ar	by payments in 2020 that would require you to file Form(s) 1099? See instructions		Yes No		
J	If "Yes," did you	or will you file required Form(s) 1099?		Yes No		
Par	t I Income	, , , , , , , , , , , , , , , , , , , ,				
1	Gross receipts of	r sales. See instructions for line 1 and check the box if this income was reported to you on				
	Form W-2 and the	ne "Statutory employee" box on that form was checked	1	PFS 16A		
2	Returns and allo	wances	2			
3	Subtract line 2 for	om line 1	3			
4	Cost of goods s	o <mark>ld</mark> (from line 42)	4	PFS 16B		
5	Gross profit. S	ubtract line 4 from line 3	5	PFFS 16C		
6	Other income, in	cluding federal and state gasoline or fuel tax credit or refund (see instructions)	6	PFS 16D		
7	Gross income.	Add lines 5 and 6	7			

Complete a separate PFS section on income for every sole proprietorship you own.

#### Schedule C: Business Expenses and Net Profit/Loss

Part	Expenses. Enter expe	enses	for business use o	f you	ır hon	ne <b>only</b> on line 30.			
8	Advertising	8			18	Office expense (see instructions)	18		
9	Car and truck expenses (see				19	Pension and profit-sharing plans .	19		
	instructions)	9			20	Rent or lease (see instructions):		PFS Line 17D	
10	Commissions and fees .	10			а	Vehicles, machinery, and equipment	20a		
11	Contract labor (see instructions)	11			b	Other business property	20b		
12	Depletion	12			21	Repairs and maintenance	21		
13	Depreciation and section 179				22	Supplies (not included in Part III) .	22		
	expense deduction (not included in Part III) (see		PFS Line 17F		23	Taxes and licenses	23		
	instructions)	13			24	Travel, meals, and entertainment:			
14	Employee benefit programs		PES Line 17C		а	Travel	24a		
	(other than on line 19).	14	PF3 Line I/C		b	Deductible meals and			
15	Insurance (other than health)	15			Ī	entertainment (see instructions) .	24b		
16	Interest:				25	Utilities	25		
a	Mortgage (paid to banks, etc.)	16a			26	Wages (less employment credits) .	26	PFS Line 17A, B	
b	Other	16b			27a	Other expenses (from line 48)	27a		
17	Legal and professional services	17			b	Reserved for future use	27b		
28	Total expenses before expen	ses for	business use of hom	e. Add	lines	8 through 27a	28	PFS Line 17I	
29	Tentative profit or (loss). Subtr	act lin	e 28 from line 7				29		
30	Expenses for business use o	f your	home. Do not report	thes	e expe	nses elsewhere. Attach Form 8829			
	unless using the simplified me	thod (s	see instructions).						
	Simplified method filers only	: enter	the total square foots	age of	(a) yo	ur home:			
	and (b) the part of your home	used fo	or business:			. Use the Simplified			
	Method Worksheet in the instr	uction	s to figure the amount	to en	ter on l	line 30	30		
31	Net profit or (loss). Subtract	line 30	from line 29.						
	. If a profit, enter on both Forr	n 1040	, line 12 (or Form 104)	ONR, I	ine 13)	and on Schedule SE, line 2.		PFS Line 17L	
	(If you checked the box on line	1, see	instructions). Estates a	nd tru	sts, ent	er on Form 1041, line 3.	31		
	• If a loss, you must go to lin	e 32.				J			
32	If you have a loss, check the b	activity (see instructions).							
	If you checked 32a, enter to n Schedule SE, line 2. (If you trusts, enter on Form 1041, line If you checked 32b, you must	32a All investment is at risk. 32b Some investment is not at risk.							

- Look at Line 13: If you are writing off any depreciation or "section 179 expense," you will see an entry here. PFS Line 17F asks you to report this amount. If you claim depreciation, you will likely also file a Form 4562. If you have a 4562, be sure to send or upload that with your tax forms. Doing so allows the school to clarify how much of the amount on Line 13 is actual depreciation and not "section 179 expense." This is to your advantage, typically.
- Look at Line 26: If you paid wages to employees for your business (as reported on W2's that you filed for them), the PFS will ask you to separate out any wages you paid for yourself or your spouse from wages you paid to others. If Schedule C Line 26 includes wages for yourself and/or your spouse, report the amount you paid to yourself and/or your spouse on PFS Line 17A. Only report this amount if you provided a W2 as documentation of those earnings. Do NOT report your net profit as your salary.

If Schedule C Line 26 includes wages paid for anyone other than yourself or your spouse, report the amount that went to other employees on PFS Line 17B.

By definition, a sole proprietorship doesn't share the profit or loss of the business with any other person or entity. Report the amount on Schedule C Line 31 on PFS Line 17L to reflect your share of the total business profit or loss (in other words, the amount that belongs to you).

Complete a separate PFS section on expenses and net profit for each sole proprietorship you own.

## Form 1099-NEC


#### What is the Form 1099-NEC used for?

The Form 1099-NEC is provided to you by a person or firm for whom you performed work or service by hiring yourself out as a freelancer, contractor, consultant, or the like. You may also receive a 1099-MISC which shows other types of income such as royalties, commissions, or rents received. Basically, it shows income you earned that wasn't provided to you as someone else's employee or from your investments.

Other types of 1099s you might receive:

- 1099-DIV (reports income from dividends, distributions, and capital gains from investments accounts such as stocks, bonds, and mutual funds)
- 1099-INT (tracks interest income you earned from investments such as savings accounts).

#### What does the Form 1099-NEC look like?



#### Which lines on Form 1099-NEC matter most for completing the PFS?

Income reported on your 1099s should already be included in certain lines of your 1040. On the PFS, any income reported on a 1099-NEC (other than rents and royalties) should be reported on PFS Line 7S.

If you and/or your spouse received multiple 1099s, be sure to add the amounts and report the total income on PFS line 7S.

#### **Important Notes**

- ▶ Do not report any amounts reported on a 1099-NEC as salary or wages, even if you earned it by working for someone as a contractor, freelancer, etc. When reporting your salary or wages on the PFS, ONLY include income for which you received a W-2.
- Many schools will require you to submit a W2 as part of your financial aid application. If you didn't receive a W-2 (meaning you didn't earn a salary as someone else's employee), but you did receive a 1099-NEC as a contractor or freelancer, N/A the W-2 school requirement and submit your 1099-NEC instead.